

## CITY OF ALBUQUERQUE

## **Planning Department Building Safety**

### **PATIO ENCLOSURE Plans & Permit Information**

Submit two (2) sets of plans. Plans shall be drawn to scale upon substantial paper and shall be of sufficient clarity to indicate the nature and extent of the work proposed and show in detail that it will conform to the provisions of the technical Codes and all relevant laws, ordinances, rules and regulations.

When plan review is complete the designee will be notified by telephone. Please arrange to have a contact person, telephone and extension number listed on the application. Comments are available on line at http://www.cabq.gov/planning/our-department/building-safety Quick Links Plan Review Comments or call 505-924-3964

The building permit will be issued when approved by each division. The permit will only be issued to a homeowner or general contractor (GB-2 or GB-98) licensed in the State of New Mexico. If the permit is not issued within six (6) months from the date of submittal, the application will expire.

#### **ENERGY CODE CHECKLIST: Required on all submittals.**

#### **ADOPTED CODES:**

- 2009 International Residential Code
- 2009 Uniform Plumbing Code
- 2009 International Energy Conservation Code
- 2009 Uniform Mechanical Code
- 2011 National Electrical Code

The plans shall include the following:

#### IRC (505) 924-3905

#### **Design Criteria**

- Ground snow load 20 psf
- Frost line depth 16"

#### Site Plan

- Actual site address of project
- Size and shape of lot including directional orientation
- All existing buildings and structures

#### Floor Plan

- Show proposed floor plan
- Show new wall and electrical layout
- Use of space
- Show size and operation of windows and doors

- Wind speed 90 mph (3 second gust)
- Seismic Design Category C
- All streets, easements and setbacks
- Show distance from patio enclosure to property lines
- Property lines with dimensions
- Indicate the use, size, windows and doors of all rooms adjoining the patio
- Indicate how space will be heated
- If the patio enclosure is a bedroom see \*NOTE\*

#### \*NOTE\*

Required in every sleeping room, one window with minimum 5.7 sq. ft. net clear openable area with minimum net clear opening height of 24", minimum net clear opening width of 20", and finished sill height not more than 44" above the floor.

#### **Foundation Plan**

- Foundation layout and dimensions including all footings
- Perimeter insulation type, R-value, and location on foundation details

#### **Wall Section Plan**

- Specify wall attachment to concrete
- Specify interior finish, exterior sheathing and finish

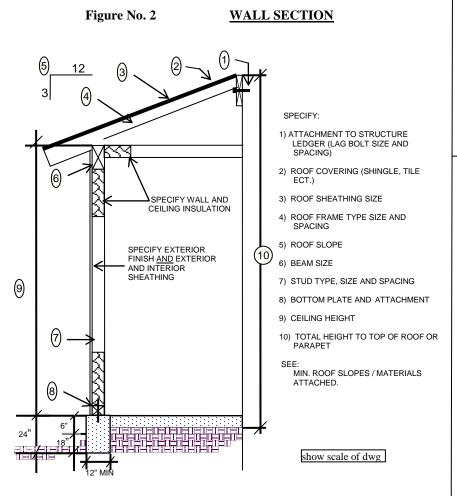
- Footing sections location, width, depth below and above grade include size and spacing of steel reinforcement
- Coordinate foundation details to plans with annotation
- Indicate ceiling height
- Indicate type and R-value of wall and ceiling insulation

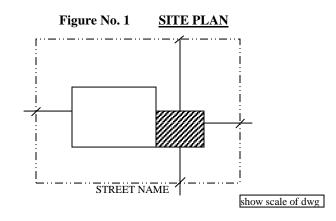
If existing posts and beams are to be used, provide the following:

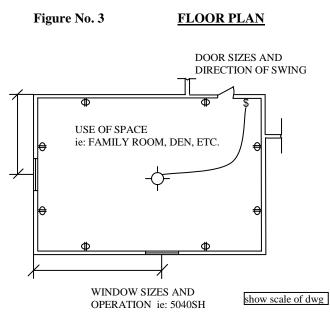
- Section from spot footing through roof
- Indicate depth of post footing
- Size of posts and beams

- Size and spacing of existing roof members
- Infill stud size and spacing
- Bottom plate with attachment to slab

#### Please use the following examples for reference









## CITY OF ALBUQUERQUE

# Planning Department Building Safety

## MINIMUMROOFSLOPES/MATERIALS Plans & Permit Information

1/4": 12" – Built up or membrane

1/2": 12" – Metal – (Pro panel) w/ seam sealant

1": 12" – 90# Rolled roofing

2": 12" – Asphalt shingles

2 ½": 12" – Clay or Concrete Tile

DISCLAIMER: Handouts should not be used as substitutes for codes and regulations. As an applicant, you are responsible for compliance with all code and rule requirements, whether or not they are described in a handout. The required drawings will depend upon the size, nature and complexity of the project.